

DERMAL FILLERS

# Aftercare guide

COSMETIC - CONNECTION -

Thank you for visiting Cosmetic Connection, one of Australia's leading cosmetic medicine clinics. This guide contains the aftercare instructions you must follow after having dermal fillers.

We use dermal fillers to treat signs of ageing like facial hollowness, sagging, deep folds, and a loss of definition. We can also use them to enhance your appearance by reshaping areas such as your nose, lips, chin, jawline and cheekbones.

Proper aftercare is important to reduce the chance of side effects, and to get the best, longest-lasting results.



# What you can expect

### Immediately after your treatment:


- Slight redness at the treated sites.
- Mild swelling and bruising may occur. Swelling can be uneven, so don't worry if your result isn't smooth. Allow time for the area to heal.
- The treated areas will feel firm, and possibly irregular. This gradually improves over 2-4 weeks.

#### Within hours:

 General tenderness around the treated sites as any numbing wears off. This resolves over a few days.

### Within days:

• Swelling is usually the most pronounced the day after your treatment.

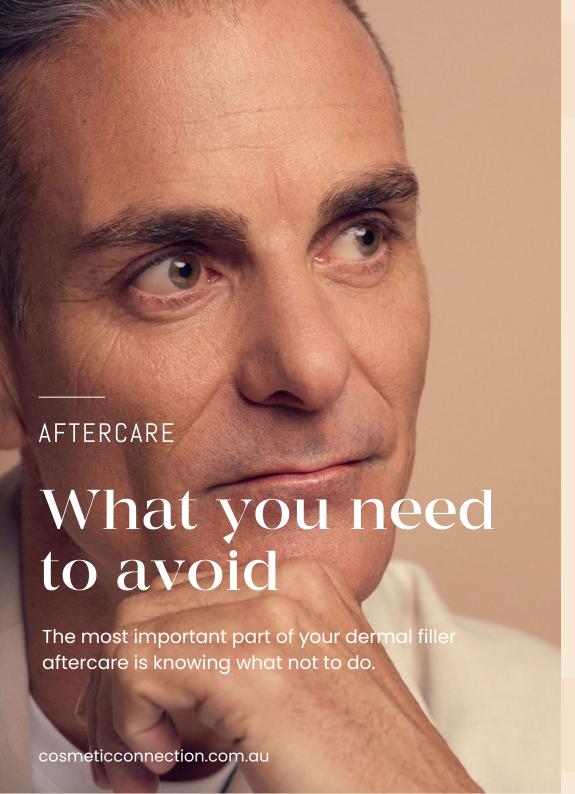




You can expect to see a result immediately after having dermal fillers.

As there will be some swelling, it's important to allow 2-4 weeks for the treated areas to heal, and the filler to soften. Most swelling will resolve in 2-3 days.

Dermal fillers slowly wear off over an average of 12-24 months. The longevity depends on the treatment area, the amount and type of dermal filler used, and whether there's any filler from a previous treatment remaining.



To reduce swelling, redness, tenderness and bruising, avoid:

- Strenuous exercise and alcohol for 24 hours.
- Anti-inflammatories or supplements (unless taking for medical reasons) for 24 hours.
- Hot environments like saunas for 24 hours.
- Domestic flights for 24 hours.

#### To prevent infection:

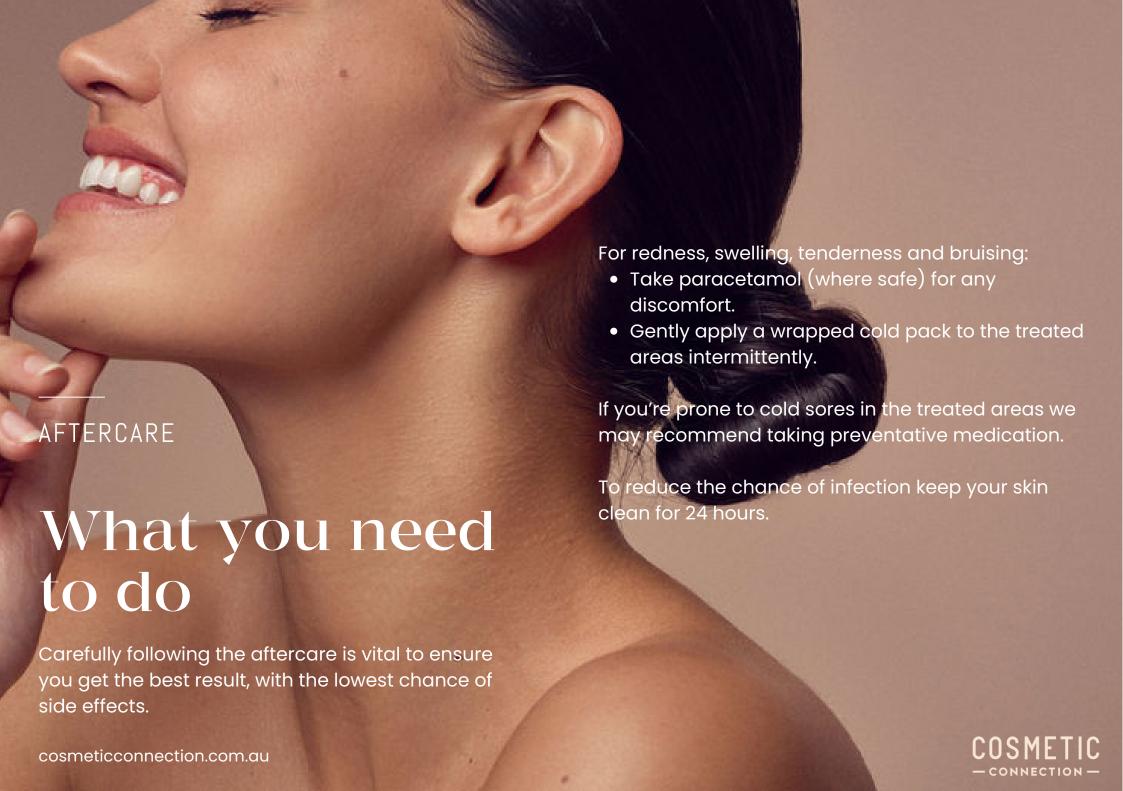
- Do not apply makeup for 24 hours.
- Avoid invasive dental treatment for 2 weeks (unless strongly medically indicated). You may need to take antibiotics for this.

#### To prevent skin irritation:

- Do not restart your active skincare for 24 hours.
- Avoid skin treatments for 24 hours.

To stop the product spreading avoid applying pressure to treated areas for 1 week.

To encourage healing avoid smoking for 48 hours.



# When to get in touch with us

You're journey with us doesn't end when you leave the clinic. Get in touch if you have questions about your treatment.


If you develop any of the following, please <u>contact us</u> immediately for advice:

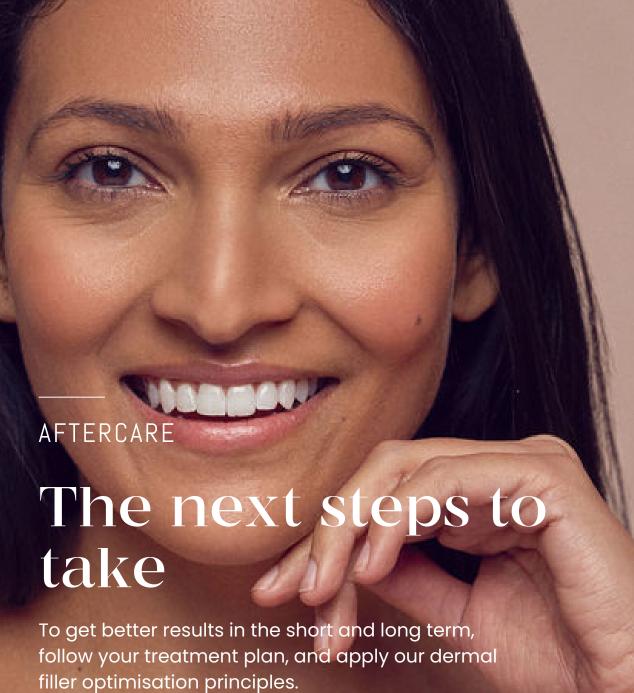
- A rash in the treated areas.
- Worsening swelling, redness or pain.
- Skin discolouration (dark red, white, mottled, blotchy, dusky, grey, or black) or clusters of pimples, pustules or blisters at or near the treated areas.

If you have any concerns about your result after 14 days, please <u>get in touch</u> to arrange a complimentary follow-up.

If you have any of the following, please call an ambulance immediately, and ask the attending doctor to contact us:

- Facial or airway swelling.
- Difficulties breathing, swallowing or speaking.





## BUILD FIRST

Incrementally building your result over a few sessions is more precise and has lower risk. If needed, book your second session <a href="https://example.com/here">here</a>.

# MAINTAIN YOUR RESULT

Once built, consistent maintenance of your result is key. It's easier to maintain than to let everything wear off and start from scratch. We recommend a conservative maintenance treatment every 12-24 months.

# COMPLEMENT YOUR TREATMENT

To maximise what we can achieve with dermal fillers you must keep your skin in great condition. Do this with high quality skin care, sun protection, and treatments to stimulate collagen.



### ANTI-WRINKLE INJECTIONS

Smooth fine lines and wrinkles, and prevent deeper ones developing with anti-wrinkle injections. We are experts in natural-looking anti-wrinkle treatments. Learn more.

### COLLAGEN STIMULATING INJECTIONS

Level up your fillers with this treatment that restores volume and collagen. They improve the thickness and strength of your skin, making it more resistant to ageing. <u>Learn more</u>.

# RADIO FREQUENCY SKIN NEEDLING

Tighten, tone and restore collagen to your skin with this powerful skin rejuvenation treatment. <u>Learn</u> more.

### ACTIVE SKINCARE

Nourish your skin from the outside in with our range of hand-selected, active skincare products.



# Our priority is you

Everyone deserves a positive experience and a great result. By nature, cosmetic treatments always carry a small degree of variability, and individual results may vary.

If you have any concerns regards your results or your experience, please <u>get in touch</u> with us and one of our friendly team members will assist you.



At Cosmetic Connection, we stand for honesty, excellence and inclusivity. We provide bespoke treatments in a safe environment to help everyday people look and feel their best.







